
Instructions:

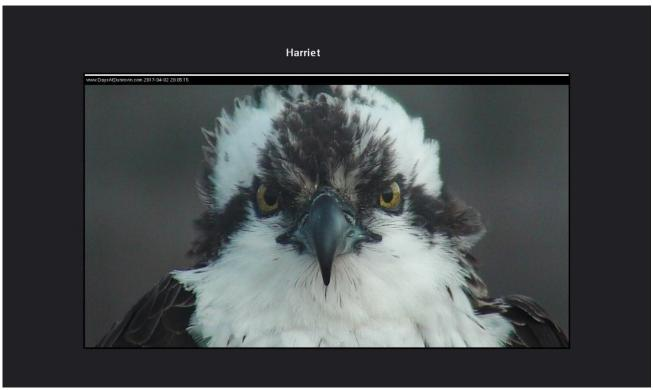
- Identify differences in the Osprey's forehead and chest area.
- . Identify differences in the Osprey's eyes.
- Color in the black and white photos of the Osprey's to reflect the unique markings on each bird.
- Use the original photos for reference.


Teacher's to save on color ink, print pages 7-9 and show this PDF file on a projector or computer screen for students to use as a reference.

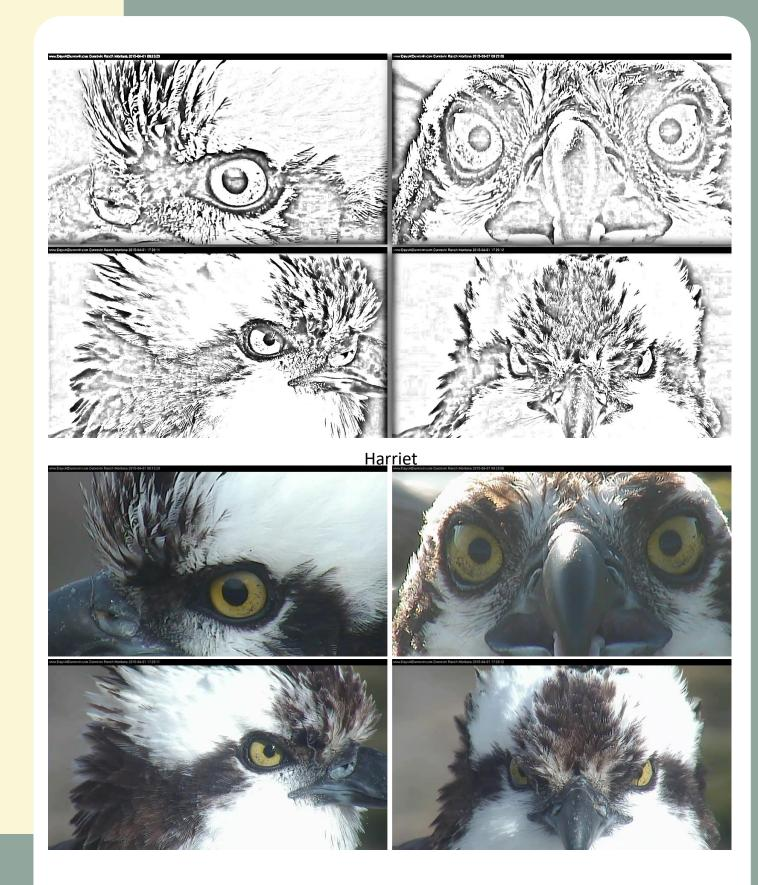













Harriet Hal




Harriet Hal




Instructions:

- Identify differences in the Osprey's forehead and chest area.
- Identify differences in the Osprey's eyes.
- Color in the black and white photos of the Osprey's to reflect the unique markings on each bird.
- Use the original photos for reference.


Harriet Hal







HAL



HARRIET

